

# Report from the Project Manager

(User Survey Results – Excerpt)

Bill Boroski LQCD-ext II Contractor Project Manager boroski@fnal.gov

Rob Kennedy LQCD-ext II Assoc. Contractor Project Manager <u>kennedy@fnal.gov</u>

> USQCD All-Hands Meeting Fermi National Accelerator Laboratory April 29-30, 2016

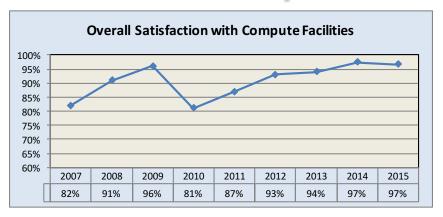
#### **User Survey Results**

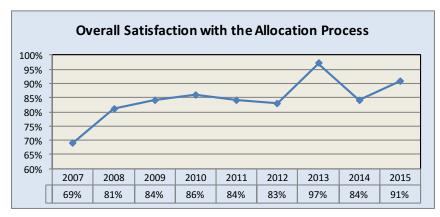
Rob Kennedy LQCD-ext II Associate Contractor Project Manager

# FY15 Survey Results

- The FY15 User Survey:
  - Measured user satisfaction from October 2014 through September 2015
  - Survey open from through November 16, 2015 to January 15, 2015
  - Same format as in recent years, 29 questions designed to measure satisfaction with
    - LQCD Compute Facilities
    - USQCD Resource Allocation Process
- The User Survey was distributed to all scientific members of USQCD
  - Responses were received from 66 individuals vs. 61 in FY14
  - 30 of 35 Pl's responded: 86% response rate vs. 74% in FY1
  - 32 of 64 most Active Users responded: 50% response rate vs. 50% in FY14
- FY14 overall satisfaction rating with Compute Facilities = 97%
  - Exceeds LQCD Computing Project KPI goal of 92%
- FY14 overall satisfaction rating with Resource Allocation Process = 91%
  - Up from FY14's rating (84%) and above the level in FY12 and earlier (ratings in mid-80's)

# FY15 Survey Results



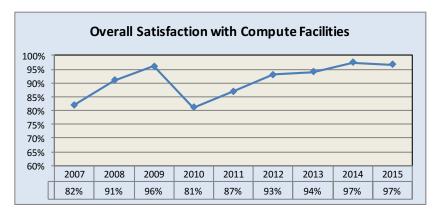


- User Comment Topics: suggested by >= 2 user comments
  - LQCD: User Documentation at BNL action plan documented
  - LQCD: Simplify Moving Projects from Site to Site discussing
  - USQCD: Make better use of resources when major allocations are not ready to run SPC policy
  - USQCD: Elected members on EC and SPC Election of EC member now
- User Survey Report: near-final draft... but not final yet.
  - Please, talk to Bill or Rob at break if you have comments. Still time to provide input to report.
  - And you can always send email to Bill or Rob... do not have to wait for an annual survey.

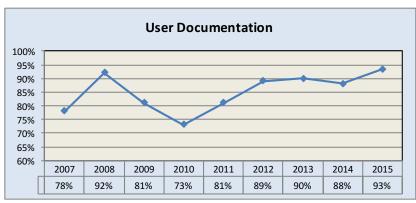
### User Survey Results - More Detail

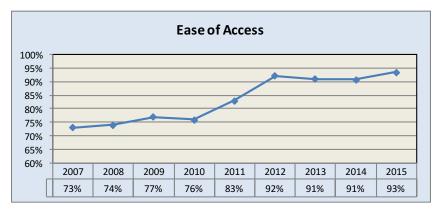
Rob Kennedy LQCD-ext II Associate Contractor Project Manager

#### Compute Facility Satisfaction Trends



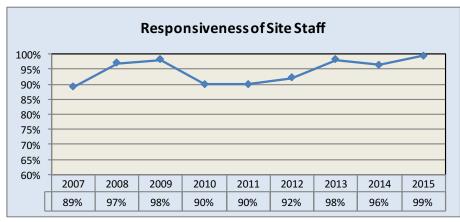
FY15 Computing Facilities	All Sites	BNL	FNAL	JLab
Overall Satisfaction	97%	89%	100%	92%
Documentation	93%	83%	96%	94%
User Support	99%	100%	99%	100%
Responsiveness	99%	100%	99%	100%
Reliability	93%	100%	94%	89%
Ease of Access	93%	100%	95%	88%
Other Tools	95%	100%	93%	97%

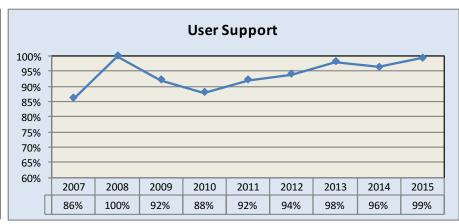


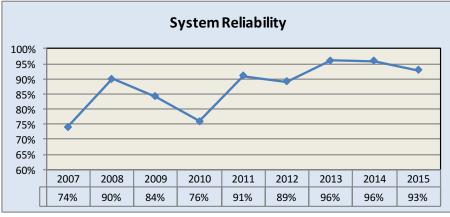


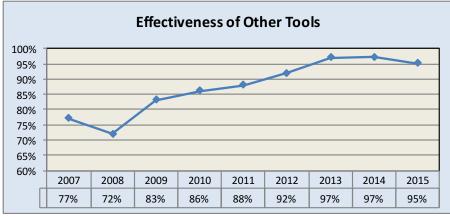
- FY15 Overall Satisfaction rating of 97% exceeds our goal of 92%, similar to recent past.
- BNL's rating for User Documentation was still below par (88%), but improving.
  - Action Plan defined to improve BG/Q documentation handling and prepare for possible cluster-oriented documentation

## Compute Facility Satisfaction Trends



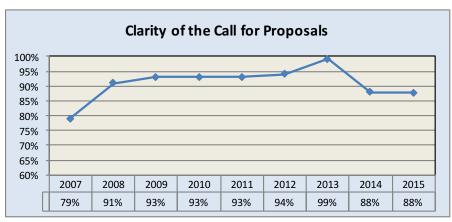


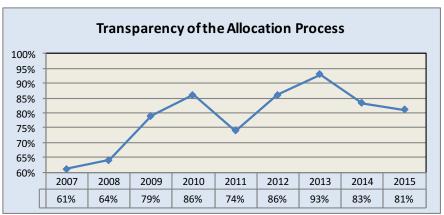


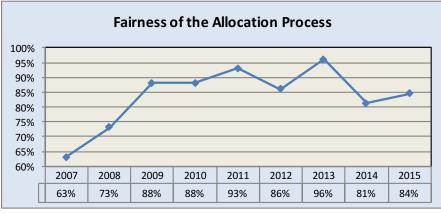


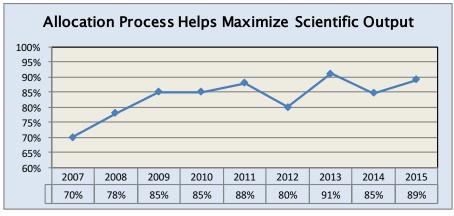
- Responsiveness of Site Staff and User Support maintain high satisfaction ratings.
- System Reliability and Online Tools also continue to maintain high satisfaction ratings.
  - Some systems are aging, past warranty, but still in use, which may explain slight downtick in System Reliability

#### Allocation Process Satisfaction Trends



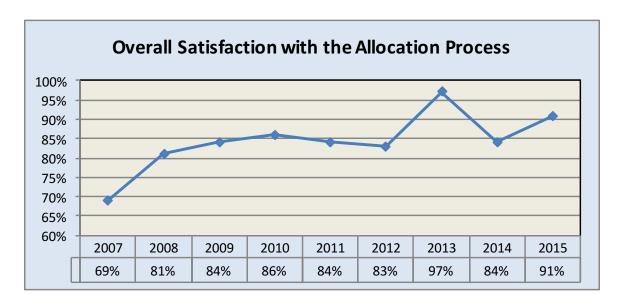






- Clarity and Transparency ratings remained at FY14 levels.
- Fairness and Maximize Scientific Output ratings rose a bit from FY14 levels.

#### Allocation Process Satisfaction Trends



- ▶ The overall satisfaction rating for the Allocation Process was 91% in FY14.
  - This is a noticeable improvement over the 84% rating in FY14.
- Related user feedback included:
  - Acknowledgement of the challenges of allocating over-subscribed resources
  - Concern about some allocations not being used for a large part of the year while proposals that had been turned down were ready to run
  - Concern about the EC and SPC having no elected members
  - Suggestions to streamline or improve the allocation process